Ma

KEY STAGE

3-5

2004

Mathematics test

Paper 1 Calculator **not** allowed

Please read this page, but do not open your booklet until your teacher tells you to start. Write your name and the name of your school in the spaces below.

First name	
Last name	
School	

Remember

- The test is 1 hour long.
- You must not use a calculator for any question in this test.
- You will need: pen, pencil, rubber, ruler, mirror and tracing paper (optional).
- This test starts with easier questions.
- Try to answer all the questions.
- Write all your answers and working on the test paper do not use any rough paper. Marks may be awarded for working.
- Check your work carefully.
- Ask your teacher if you are not sure what to do.

For marker's use only

Total marks

Instructions

Answers



This means write down your answer or show your working and write down your answer.

Calculators



You **must not** use a calculator to answer any question in this test.

1. Fill in the missing numbers.



. . . . 1 mark

. . . . 1 mark

. . . . 1 mark

. . . . 1 mark 2. The tables show information about 5 pupils.

This table shows which school clubs they go to.

School Clubs

	Chess	Drama	French	Maths
Ann	X	✓	✓	X
Mike	X	✓	✓	X
Paul	X	X	X	✓
Sule	✓	Х	✓	✓
Tamsin	Х	✓	Х	Х

This table shows how many pets they have.

Pets

	Cats	Dogs	Mice	Parrots	Snakes
Ann	0	1	0	0	0
Mike	0	0	3	0	2
Paul	2	0	2	2	0
Sule	1	0	0	0	0
Tamsin	1	2	0	2	0

Use the tables to answer these questions.

(a)	How	many	of the	pupils	go to	the	French	Club?
-----	-----	------	--------	--------	-------	-----	--------	-------



. . . . 1 mark

(b) Which club does Tamsin go to?



(c) Who has the greatest number of pets?



1 mark

(d) One pupil said:

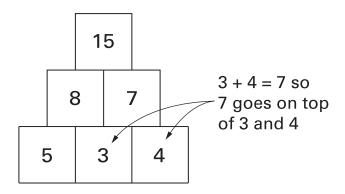
When I was at French Club last night, my cat had kittens.

Who is the only pupil that could have said this?

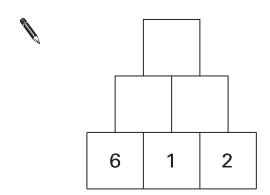


. . . . 1 mark **3.** This question is about number pyramids.

You add two numbers to work out the number that goes on top of them.

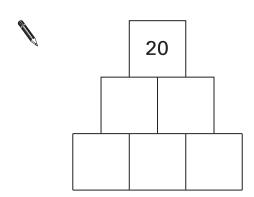


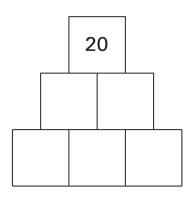
(a) Complete the number pyramid below.



1 mark

(b) Complete the number pyramid below in two different ways.





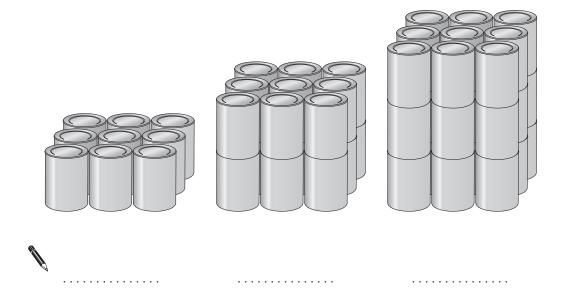
. . . . 1 mark

1 mark

4. (a) A shopkeeper stacks tins.

In each layer there are the same number of tins.

How many tins are in each stack below?



1 mark

(b) The shopkeeper stacks jars in layers.

Each layer looks like this.



How many jars will be in the stack when it is 5 layers high?



1 mark

(c) The shopkeeper stacks **30 boxes** in layers.


In each layer there are 5 boxes.

How many layers high is the stack?



1 mark

5. (a) Add together 147 and 376



(d) Divide 160 by 4

6. There are seven different ways to make 8p with coins.

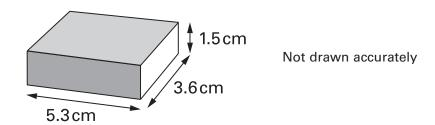
Complete the table to show the seven ways to make 8p. Two have been done for you.

Number of 5p coins	Number of 2p coins	Number of 1p coins
0	0	8
0	1	6
	5p coins	5p coins 2p coins 0



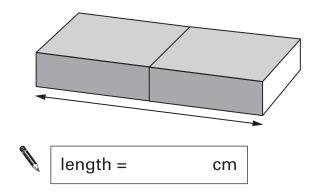
7. The diagram shows a matchbox.

Its length is 5.3cm. Its width is 3.6cm. Its height is 1.5cm.

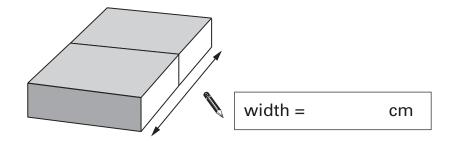


(a) I join **two** matchboxes in different ways.

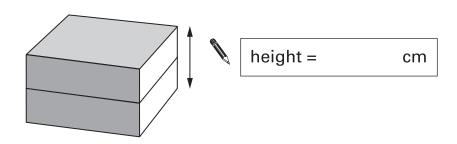
Fill in the missing values.



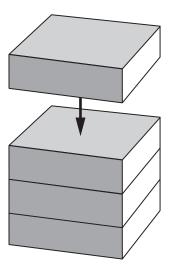
. . . . 1 mark



1 mark



(b) I start joining matchboxes like this:

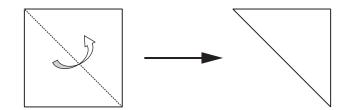


. . . . 1 mark

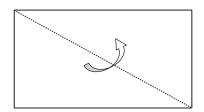
How many matchboxes will be in the pile when its height is 12 cm?



8. When you fold a **square** along a diagonal, you see a triangle.

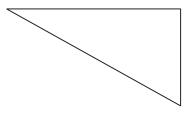


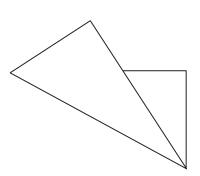
(a) What do you see when you fold a rectangle along a diagonal?

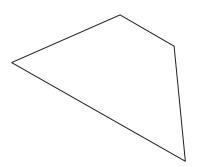


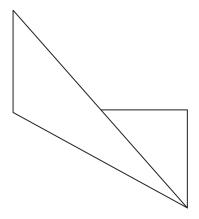
Ring the correct answer below.







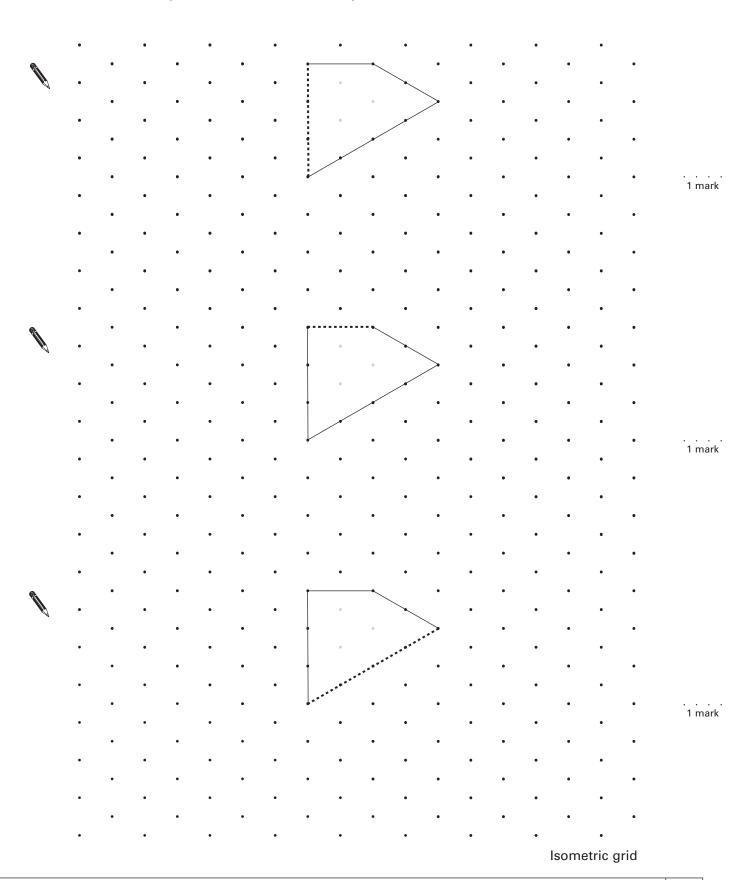






(b) Three different shapes are folded along a line of symmetry.
For each shape, the dashed line is the fold line.

For each shape, draw what the shape looked like **before** it was folded.



9. I buy a widescreen television costing £1290

I pay £900 now, then

I pay the rest of the money in 3 equal payments.

How much is each payment?

Show your working.





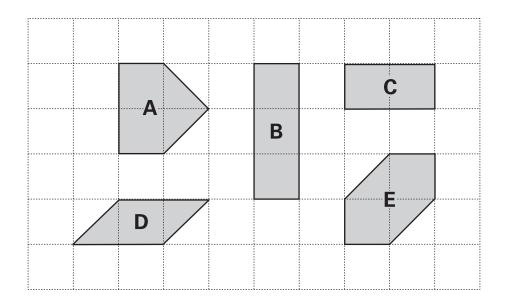
Steve needs to put 1 litre of water in a bucket.He has a 500ml jug.

Explain how he can measure 1 litre of water.





11. The diagram shows some shapes on a 10 by 6 square grid.



(a) Which **two** shapes have the **same area** as shape **A**?



1 mark

(b) Which two shapes have the same perimeter as shape A?

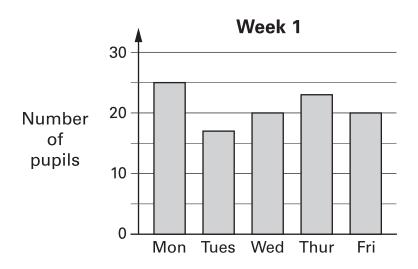


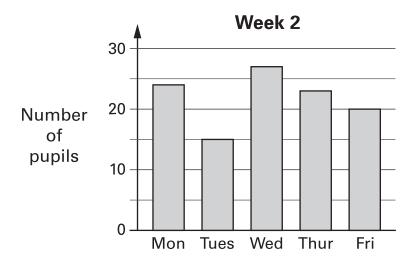
(c) How many of shape C would you need to cover a 10 by 6 square grid?

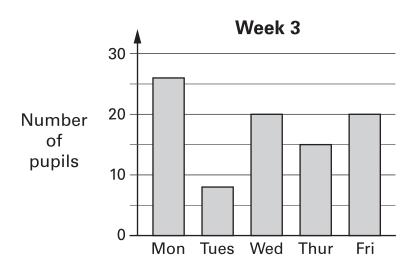


1 mark

12. The bar charts show how many pupils went to a maths club.



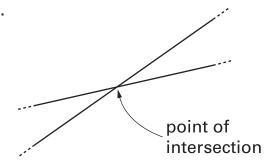




	Is each statement below true or false, or is there not enough information to tell?	
	Tick (✓) the correct box.	
(a)	In each of these weeks, the day with the most pupils was Monday.	
	True False Not enough information	
	Explain your answer.	
		 1 mark
(b)	In each of these weeks, the same number of pupils went to the club on Friday .	
	True False Not enough information	
	Explain your answer.	
		 1 mark
(c)	In each of these weeks, the same pupils went to the club on Friday.	
	True False Not enough information	
	Explain your answer.	
		 1 mark

13. The diagram shows two straight lines.
Where the lines cross is called

Where the lines **cross** is called a **point of intersection**.



(a) Draw three straight lines that have only one point of intersection.



1 mark

(b) Now draw three straight lines that have three points of intersection.



1 mark

(c) Three straight lines have exactly two points of intersection.

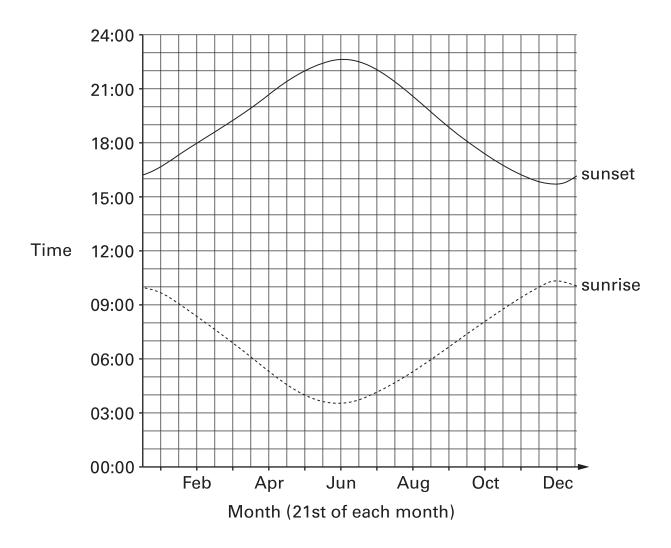
Complete the sentence below.



Two of the lines must be

1 mark

14. The graph shows at what **time** the sun rises and sets in the American town of Anchorage.



The day with the **most** hours of daylight is called the longest day.

Fill in the gaps below, using the information from the graph.



The longest day is in the month of

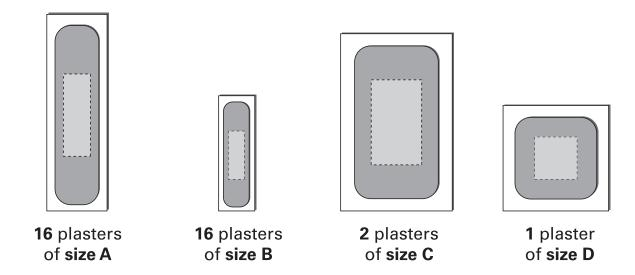
On this day, there are about hours of daylight.

The **shortest day** is in the month of

On this day, there are about hours of daylight.

15. I buy a box of different size plasters.

Assume each plaster is equally likely to be the top plaster inside the box.



Altogether there are 35 plasters.

I take the top plaster from inside the box.

(a) What is the probability that the plaster is of size D?



(b) What is the probability that the plaster is of size A?



(c) What is the probability that the plaster is **not** of **size A**?



1 mark

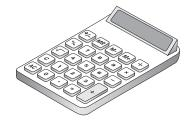
. . . . 1 mark

. . . 1 mark

. 2 marks

16. You can buy a new calculator for £1.25

In 1979 the same type of calculator cost **22 times** as much as it costs now.



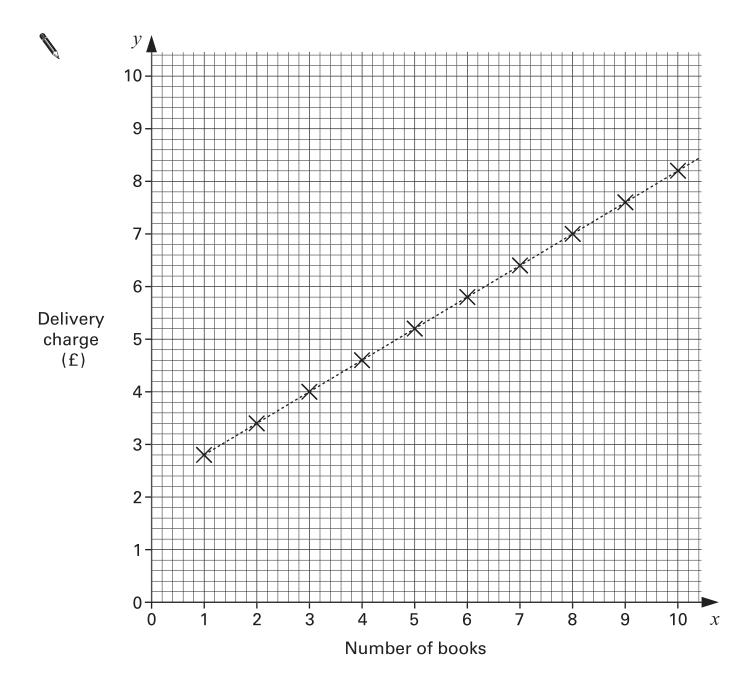
How much did the same type of calculator cost in 1979? Show your working.

£

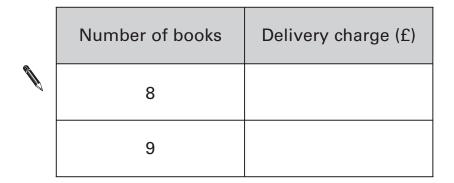


17. A company sells books using the internet.

The graph shows their delivery charges.



(a) Use the graph to fill in the values in this table.



. . . . 1 mark

(b) For every extra book you buy, how much more must you pay for delivery?



. . . . 1 mark

(c) A second company sells books using the internet.

Its delivery charge is £1.00 per book.

On the graph opposite, draw a line to show this information.

. . . . 1 mark

(d) Complete the sentence.



Delivery is cheaper with the first company

if you buy at least books.

. . . . 1 mark **18.** One way to make a magic square is to substitute numbers into this algebra grid.

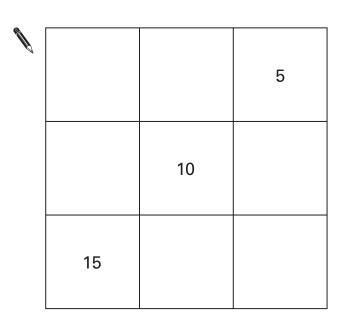
a + b	a - b + c	a – c
a-b-c	а	a + b + c
a + c	a + b - c	a – b

(a) Complete the magic square below using the values

$$a = 10$$

$$b = 3$$

$$c = 5$$



(b) Here is the algebra grid again.

a + b	a-b+c	a – c
a-b-c	а	a+b+c
a + c	a + b - c	a – b

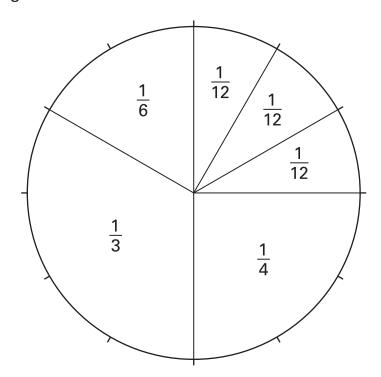
I use different values for a, b and c to complete the magic square.

20	21	7
3	16	29
25	11	12

What values for a, b and c did I use?

$$a = \dots \qquad b = \dots \qquad c = \dots$$

19. Look at this diagram.



The diagram can help you work out some fraction calculations.

Calculate



$$\frac{1}{12} + \frac{1}{4} =$$

$$\frac{1}{3} + \frac{1}{4} =$$

$$\frac{1}{3} - \frac{1}{6} =$$

END OF TEST